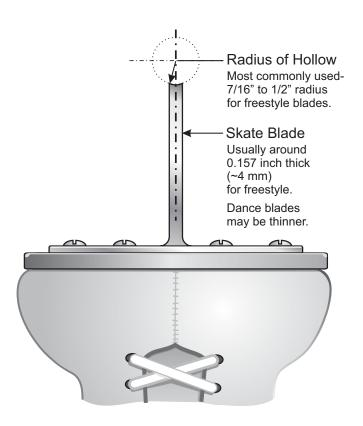
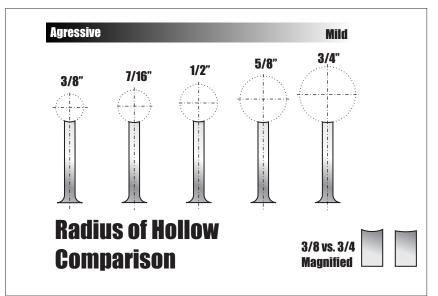
## © 2014 Wm Schneide

## Radius of Hollow



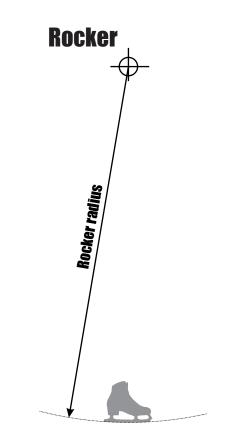
**Skate Blade Geometry** 



Aggressive ROH	Deeper edges, more time between sharpenings, slower, can be "grabby".
Mild ROH	Faster, good flow, easier edge stops.

## **Blade Measurement**





## The two most common rockers are 7' and 8'

7' Rocker	More agile, easier spins, slower.
8' Rocker	Faster, more stable at speed, more difficult turns & spins.